# MULTI-FAMILY COLOR COLLECTION

Create spaces where people love to live.



## **COLORS FOR EVERY STYLE**

These multi-family palettes give any building a timelessly trending look.



LRV 38



Flickering Gold • DE6166 LRV 14

Morro Bay • DET571

Dark Engine • DE6350 LRV 5

#### **MOD-URBAN**

Bold, yet sophisticated colors complement properties with clean lines and minimalist or industrial styles. As versatile as it is contemporary, the Mod-Urban palette can look polished or playful, energetic or subdued.

1

#### **CLASSIC CHARACTER**

Art Nouveau, Neo-Classical, and Regency buildings will never go out of style, just like this palette. These sophisticated, timeless colors let period accents and elegant architectural details take center stage.

> vered in Platinum • DE6367 Cellar Door • DFA

Cool December • DEW383

LRV 10



Outlawed Orange • DET465

LRV 22 🕀

Igloo • DEW379

LRV 89




Baby Seal • DE6361 LRV 35

Fossil • DE6225

LRV 81

Bonsai • DE5538 LRV 18







This Craftsman, Art and Craft, and Spanish-influenced palette presents grounding earth tones with pops of orange, green, and gray blue for an effortlessly fresh and classically comfortable style.

#### **BEACHY KEEN**

Recreate the magic of the coast with these beach-inspired colors. Peaceful pastels, calming sand, and ocean blue look great with Coastal, Victorian, and Art Deco style buildings.

LRV 61

LRV 11

Soot • DE6321 LRV 10

California Sagebrush • DET513 LRV 31


Ancient Earth • DE6217 LRV 13

Nomadic Taupe • DE6192


LRV 53



Cellar Door • DEA157



Antique Paper • DE6218 LRV 81



Muslin • DE6227 LRV 59





Covered in Platinum • DE6367 LRV 46



Smoke & Ash • DET514 LRV 30 🕀



LRV 50

Bison Beige • DEC750 LRV 27

### FROM OUR PAINT FAMILY, TO YOUR MULTI-FAMILY

When you choose Dunn-Edwards, you're not just a customer, you're part of our family. And we'll do whatever it takes to provide you with uncompromising quality and exceptional support — including complimentary services such as job walks, spec creation for contractor bidding and expert color advice.



Alkali-Sensitive: Colors that are more likely to fade early when used on highly alkaline surfaces, such as new masonry.

Low Hide: Colors that are more transparent and may require multiple coats.

Historic: Colors that are historically accurate.

 $\odot$  Interior Use Only: Colors with a low resistance to the sun's ultraviolet (UV) rays, causing them to fade.

**IMPORTANT INFORMATION ABOUT PAINT COLOR:** Color chips and photography are produced to be as accurate as possible; however, actual paint colors may vary from these samples and from batch to batch. Paint colors are affected by many factors, including lighting, age, type of finish, type of surface and adjacent colors. Some colors may require more than one coat for complete coverage. If final color appearance and color matches are critical, paint should be sampled on the actual surface before full applications. Application of the paint constitutes acceptance of the color. Dunn-Edwards assumes no responsibility for the color after application.



(888) DE PAINT (337-2468) | dunnedwards.com ©2024 Dunn-Edwards Corporation. All rights reserved. CSA0051 - 10M 03/2024

